# SECTIONAL GARAGE DOOR AND AUTOMATION

**BROCHURE 2021** 







#### **Alutech Sectional Doors**

Harmony of style and reliability of design.


Safe and reliable operation, efficient thermal insulation to provide comfort and convenience.

Wide selection of designs and colours to complement any style of property, from a traditional period home to a modern day contemporary build.

Alutech sectional doors are safe, practical and price competitive with no compromise on quality.

### Contents

Alutech Sectional Doors	Page 4-5
Trend Series	Page 6-7
Prestige Series	Page 8-9
Microwave	Page 12-13
• S Ribbed	Page 14-15
• M Ribbed	Page 16-17
• L Ribbed	Page 18-19
Georgian	Page 20-21
Panoramic	Page 24-25
Wicket & Pass Doors	Page 26-27
Texture & Colour	Page 28-29
Natural Wood & Stone	Page 30-31
Specialised Printing	Page 32-33
Track Systems	Page 34-35
Levigato Automation	Page 36-37
Avanti Automation	Page 38
Windows & Accessories	Page 39
Alutech Group	Page 43





Independent laboratory tests have proved that the **Alutech** insulated sectional door can withstand the harshest environments, with safe and reliable operation in coastal regions and heavily polluted areas.

These unique anti-corrosion properties are possible due to the thickness of the primer coating of **12-14 micron** and **16 micron** for the zinc coating, for both the **Trend** and **Prestige** series of sectional door.



### Trend & Prestige Series

With five panel designs available; **Microwave**, **S Ribbed**, **M Ribbed**, **L Ribbed** and **Georgian** for both the **Trend** and **Prestige** sectional door, in woodgrain texture or smooth finish, in RAL9016 traffic white as standard. See pages 12-21.

The maximum size for all ribbed style doors is 6000mm wide by 3250mm high and the maximum size for a Georgian style door is 5000mm wide by 3150mm high.

Along with special RAL and non-RAL colour finishes, we offer one of the largest selections of standard RAL colours. See pages 28-29.

For an authentic look, we offer a natural wood or stone finish with over 35 options to choose from. See pages 30-31.

Thanks to advanced digital print technology, you can now have an image of your choice printed on your door panel set or choose from the many theme prints **Alutech** offer. See pages 32-33.

The frame set for the **Trend** series sectional door is finished in smooth traffic white RAL9016 as standard, with the option to upgrade to a colour coded frame. The **Prestige** series is provided with a galvanised frame set as standard, with no option to colour match.

The **Trend** series door panel is 40mm thick, with a thermal transmittance of **1.35 W/m 2K** and the **Prestige** is 45mm thick, with a thermal transmittance of **1.05mm2°C/W**. Panels are polyurethane-coated with integrated polymide particles (**PUR-PA**) to maintain the original appearance of the door panels.

All panels comply with one of the main European safety standards **(EN12604)**, to eliminate risk of finger trapping.



#### **Trend Series Features**

Alutech are one of only a few manufacturers to use ball race bearings within the rollers, protected from dust and moisture. Adjustable roller brackets allow the top panel to seal directly to the top profile, which reduces draughts and heat loss.

The roller is enclosed in the roller bracket to eliminate risk of the wheels failing the tracks. All top panels are capped to strengthen the top line and provide more rigidity for the connection of the operator towing arm.

Side sprung doors are available for door sizes up to 4500mm wide and 2250mm high. As an optional upgrade, the spring mechanism for side sprung doors can be fully enclosed with spring covers to eliminate finger entrapment and to improve internal appearance.

In heavy rainfall, water can collect at the bottom of the door. The plastic footplate of the frame profile minimises corrosion and gives an attractive finish to both the panels and frame.

Torsion spring systems are equipped with spring brakes that eliminate the risk of the door falling in the event of spring or cable breakage. **Alutech** doors comply with European standard: **EN13241-1**, **EN12604**, **EN 12453**, **EN 12424**, **EN 12425**, **EN 12426**.






#### **Trend Series**

Drawing on years of experience in manufacturing, **Alutech** have created an attractive, reliable, built-to-last sectional door using the very latest technology and high-quality components.

> L Ribbed Smooth Farrow & Ball, French Grey

> > 7: Alutech



#### **Prestige Series**

Combining 20 years of experience and global innovations, **Alutech** Prestige doors embody outstanding quality, realiability and style in every detail to enhance your home.

L Ribbed Smooth Vehicle Theme Print

ALUTEC



#### **Prestige Series Features**

Closed type bearings protect against dust and provide reliability, combined with double rollers to ensure smooth operation of the door. Torsion spring lifetime is 25,000 open close cycles, the equivalent of 17 years' operation with 4 open close cycles per day.

Supplied with powder-coated vertical and horizontal tracks, hanging straps and brackets in RAL9002 grey-white, the ANC-1 kit is available as an optional upgrade on the **Prestige** torsion doors, providing great internal aesthetics.

The configuration of the door panels protect against finger entrapment. **Prestige** doors comply with international safety standards: **EN 12604**, **EN 12453**, **EN 12424**, **EN 12425**, **EN 12426**. For additional safety, the steel cables are able to withstand weight 6 times greater than that of the door panel leaf.

Stainless steel fittings guarantee reliable door operation and resistance to corrosion even when exposed to high humidity. Adjustable roller brackets ensure good closure to the door seals. The closed contour of the steel sheets protect the sandwich panels against delamination, preserving its aesthetics for many years.





Innovation & Simplicity In Every Detail Combined With Beautiful Aesthetics











Microwave Woodgrain Anthracite Grey

#### Microwave

An elegant microwave design, pressed on the surface of the door panels, emphasises the modern architecture of new builds.

**Microwave** is available for both the **Trend** & **Prestige** series in woodgrain texture only, finished in white RAL9016 as standard. As an optional upgrade, you can choose from the largest selection of standard RAL colours on offer, special RAL or non RAL colours. Standard wood effect not available. See pages 28-29.






#### S Ribbed

This modern type of panel has small horizontal ribs positioned evenly, making junctions between the panels absolutely unnoticeable.

**S Ribbed** is available for both the **Trend** & **Prestige** series in woodgrain or smooth texture, finished in white RAL9016 as standard.


As an optional upgrade, you can choose from the largest selection of standard RAL colours on offer, special RAL or non RAL colours. See pages 28-29.

Or choose from the many natural wood or stone finishes on pages 30-31. You can even choose a specialised digital printed image. See pages 32-33.






















M Ribbed Woodgrain Anthracite Grey



#### M Ribbed

**M Ribbed** door panel sets are designed with a medium horizontal rib to provide fantastic aesthetics for modern-day architecture.

**M Ribbed** is available for both the **Trend** & **Prestige** series in woodgrain or smooth texture, finished in white RAL9016 as standard.

As an optional upgrade, you can choose from the largest selection of standard RAL colours on offer, special RAL or non RAL colours. See pages 28-29.

Or choose from the many natural wood or stone finishes on pages 30-31. You can even choose a specialised digital printed image. See pages 32-33.




#### L Ribbed

The large horizontal rib of the **L Ribbed** design panels will emphasise the individual style of your home and enhance kerb appeal.

L Ribbed is available for both the Trend & Prestige series in woodgrain or smooth texture, finished in white RAL9016 as standard.

As an optional upgrade, you can choose from the largest selection of standard RAL colours on offer, special RAL or non RAL colours. See pages 28-29.

Or choose from the many natural wood or stone finishes on pages 30-31. You can even choose a specialised digital printed image. See pages 32-33.




























#### Georgian

The **Georgian** style panel design provides a traditional alternative, adding a special charm to your home.

**Georgian** is available for both the **Trend** & **Prestige** series in woodgrain texture only, finished in white RAL9016 as standard.

As an optional upgrade, you can choose from the largest selection of standard RAL colours on offer, special RAL or non RAL colours. See pages 28-29.

Or choose from the many natural wood or stone finishes on pages 30-31. Standard wood effect rosewood not available. You can even choose a specialised digital printed image. See pages 32-33.





# Imagination & Creativity

23: Alutech

#### **Panoramic Series**

Panoramic doors give the highest level of visibility with full glazing, making them an ideal solution for contemporary residential garages.

Glazed panels create a bespoke and modern design whilst exploiting natural daylight.

Slate Grey Profile White Opaque Glazing



#### **Panoramic Series Features**

**Panoramic** panels are made of extruded aluminium profiles, installed with acrylic translucent insertions to fulfil modern design requirements and can be combined with one or more insulated panels, to provide great aesthetics.

**Panoramic** doors are supplied with clear glazing as standard, with the option to upgrade to an opaque colour. Three opaque colours are available, white, grey or brown smooth opaque, offering maximum visibility, while possessing all the benefits of our sectional garage doors.

Our **Panoramic** doors can be incorporated with a wicket door, giving access to the garage without opening the door itself, a convenient solution for everyday use. The panoramic profile is finished in RAL9006 White Aluminium as standard, as an optional upgrade choose from the 28 standard RAL colours listed on pages 28-29.

Anthracite Grey Profile White Opaque Glazing

25: Alutech

#### Wicket Door

A wicket door offers quick and easy access, ideal for when a garage serves as something other than vehicle storage, such as a workshop or extra living space.





#### Features & Benefits


Wicket doors are available for **Microwave**, **Ribbed** and **Panoramic** doors only. Available in any of the standard RAL and standard wood effect finishes, as well as the natural wood and stone finishes.

The wicket surrounding profile is finished in D6-Silver as standard, or you can upgrade to one of the 28 standard RAL colours listed on 28-29. The wicket handle is available in three colour options of silver, grey-brown & black.

Three threshold options are available, standard (145mm), low (100mm) and flat (18-20mm).

The maximum dimensions of a door with a wicket in woodgrain finish or **Panoramic** series is 6000 x 3250mm. The maximum dimensions of a door with a wicket with a smooth texture is 5000 x 3250mm. Wicket door is not available for the Georgian style door.

Wicket doors require a torsion running system and are not suitable for tension spring systems.



#### Pass Door

A pass door is a separate single door entrance to a garage that allows for easy access without the need of opening the garage door.

### Features & Benefits

Side doors are made from the same insulated panel as a sectional door, fitting harmoniously into the facade of the building to perfectly complement each other. The external frame of the side door is made from extruded aluminium and can be finished in the same colour as the door panels.

Side doors can be installed to open to left or right and open to the inside or outside of the garage. Doors can be mounted in between the brickwork opening or to the inside face to suit the customer's specification.


Polyurethane sealing inserts are located along the door perimeter to ensure a reliable seal to the opening.





Pass doors are available in **Microwave**, **Ribbed**, **Georgian** and **Panoramic** style, in standard RAL colours and standard wood effect, as well as the natural wood and stone finishes.

There are four colour options for the pass door handle, white, greybrown, white aluminium and black.





28: Alutech

For a closer representation of a colour please request a colour swatch\*\*\*



GOLDEN OAK

Woodgrain Texture RAL9016 Traffic White

Smooth Texture RAI9016 Traffic White All styles for both the **Trend & Prestige** series are finished in RAL 9016 traffic white as standard.

As an optional upgrade you can choose from our extensive range of standard RAL colours illustrated below, or any special RAL or non RAL colour of your choice.

**S ribbed**, **M Ribbed**, **L Ribbed** are available in either woodgrain or smooth texture.

**Microwave** & **Georgian** are only available in woodgrain texture.








DARK OAK

ROSEWOOD

29: Alutech



\*\*\*Please note the colours illustrated are for reference purposes only. For a closer representation of a colour please request a colour swatch\*\*\*

#### Natural Wood

Natural wood prints are a unique finish for those who appreciate authenticity and natural design patterns.






\*\*\*Please note the finishes illustrated are for reference purposes only. For a closer representation of a finish please request a colour swatch\*\*

30: Alutech

### Natural Stone

Natural stone prints are a revelation with extraordinary designs to provide a unique look.

31: Alutech



\*\*\*Please note the finishes illustrated are for reference purposes only. For a closer representation of a finish please request a colour swatch\*\*\*

### **Specialised Images**

Thanks to advanced digital print technology, you can now have an image of your choice printed on your door panel set.





2

ADVANT ADVANTAGE C

### **Theme Prints**

Choose from the many theme prints Alutech offer, with a few illustrated below taken from the nature, landscape and vehicle themes.

AGE

ARS



# Track Systems







B. Front Mount Torsion

#### **Maximum Door Dimensions**

A. Side tension springs - 4500 x 2250mm, headroom requirement 100mm.

B. Front mount torsion – 6000 x 3250, headroom requirement 210mm.

C. Rear mount torsion - 6000 x 3250, headroom requirement 100mm.

D. High lift torsion - 6000 x 3250, headroom requirement 500mm.



# LEVIGATO

The perfect partnership - The **Levigato** automation system goes hand-in-hand with the Alutech series of sectional doors.

Levigato - Smooth Automation

RED DOT DESIGN AWARD

reddot design award

#### Levigato Automation

Loved for its contemporary, sleek design and smooth operation, the Alutech **Levigato** automation system is versatile, easy to install and available with a fantastic range of accessories.

The perfect choice for fail-safe functionality to suit all applications, with the ability to automatically recalibrate the open and closed limit points of the door, allowing you to set the force and speed settings independently.

Winner of one of the most prestigious awards in industrial design, the Red Dot Award: Product Design, beating products from 6,300 companies across 59 countries, **Levigato** combines the work of product engineers at **Alutech**.

Tactile pebble-inspired motor head and handsets not only look great, but they also exude the high levels of quality you would expect from this winning design team.

With a comprehensive range of accessories such as external release system, battery back-up, photocells, radio receiver, wireless keypads and more.

## Go Green With Alutech


**Environmental Product Declaration** 

Declaration Code: EPD-SMD-GB-35.0

ROSENHEI









AVANTI 123 456 789 40 P



#### Avanti Automation

The powerful **Avanti** motor smoothly and quietly lifts any garage door, utilising a maintenance-free belt for the lifetime of the product. The operator's anodised aluminium extrusion enables maximum protection and is precision-rolled to ensure perfect shape and maximum strength for years to come.

The **Avanti** operator uses a robust galvanised steel boom and Kevlar belt to take the weight of the door with ease. The Avanti T-Series has been CE certified for **Alutech** door use.

Avanti operators are also suited for your existing manual garage door. The operator program has a wide range of settings, allowing installers to tailor the motor performance to perfectly suit the demands of any type of tracked door.

For convenience, the operator's built-in LED lighting is automatically activated each time you use the garage door, which can also be independently activated by the **Avanti's** hand transmitter. The **Avanti** door operator comes with a wide range of automation accessories and additions.

#### Windows & Accessories

For manually operated doors, you can choose a colour coordinated high security locking device. Key operated from the outside, your lock can be positioned in either the middle, left or right-hand side of the door.

The handle insert for either the **Trend** series or **Prestige** series is available in white, silver, black, brown, green, grey, blue, red & ivory.



Where there is no other access into the garage, we offer an external manual release to allow the door to be opened in the event of a power failure.



Glazing for garage doors provides natural light, whilst contributing to the aesthetics of the door.


Windows are available for the Trend & **Prestige** series of sectional door, to suit any panel design you choose.

The external frame is supplied as standard in white. For frame and decorative inserts, choose the Georgian cross or Sunrise.

As an optional upgrade, window frames can be supplied in stainless steel or colour coded to suit the colour of the door panel.

Acrylic glazing available: Clear, Crystal Frosting and Smooth Opaque. or as an optional upgrade daimond or square leading is available.











39: Alutech



Stunning Architecture







All sites are equipped with the most up-to-date, high-tech equipment, which includes automated painting lines, high quality slitting plants for aluminium and steel coil, modern efficient line for manufacturing sandwich panels for sectional doors, roll forming lines for insulated roller door lath, lines for extruded aluminium profiles, automated complex for die-casting aluminium components and modern lines for powder coating, one of the biggest lines for anodizing in CIS countries.

The quality management system in all group companies meets the requirements of ISO 9001 International standard in TUV CERT system, which is confirmed by the corresponding certificates.

Alutech Sectional doors perfectly combine comfort, security and safety to provide quality and style to complement your home.























**JD (UK) Limited** Ravensthorpe Industrial Estate, Low Mill Lane. Havelock Street, Ravensthorpe, Dewsbury. WF13 3LN

T 01924 472924 E sales@jdukltd.co.uk www.jdukltd.co.uk

